

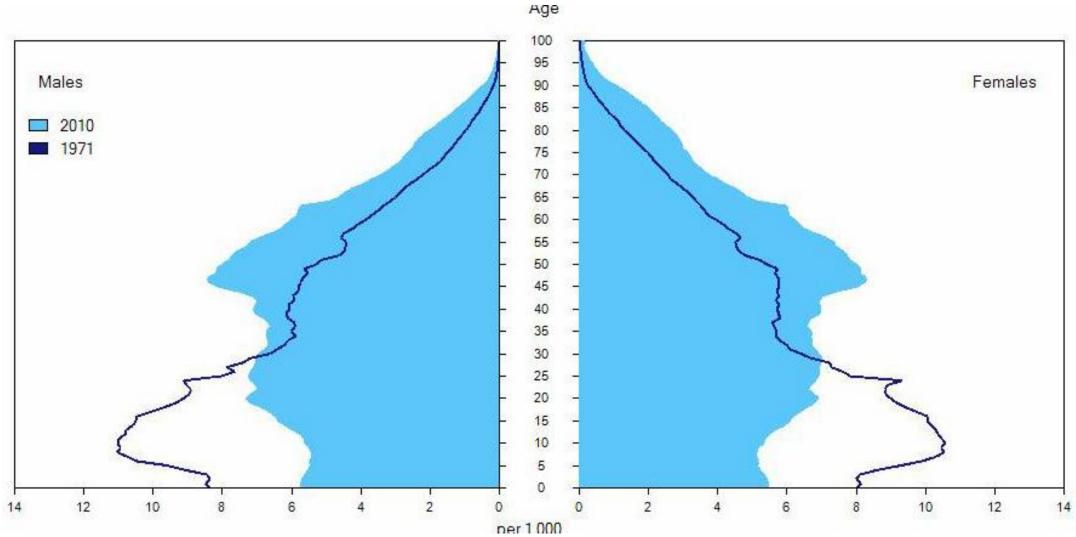
Collaborative care in Transplantation & Donation

October 10, 2012

Ian Alwayn, MD, PhD
Department of Surgery
Multi Organ Transplant Program
Dalhousie University / QEII Health Sciences Center
Halifax, NS

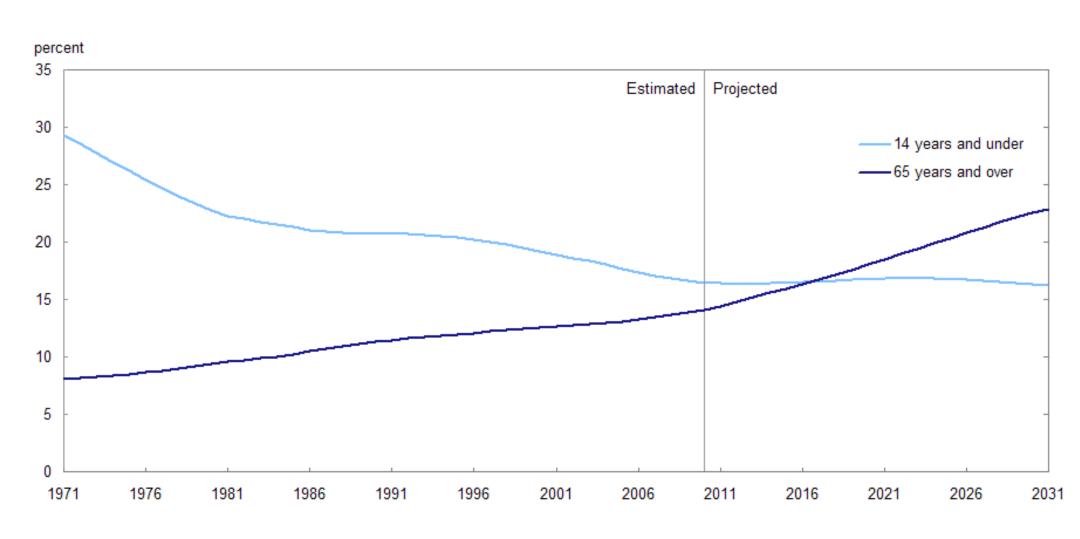


Ageing population



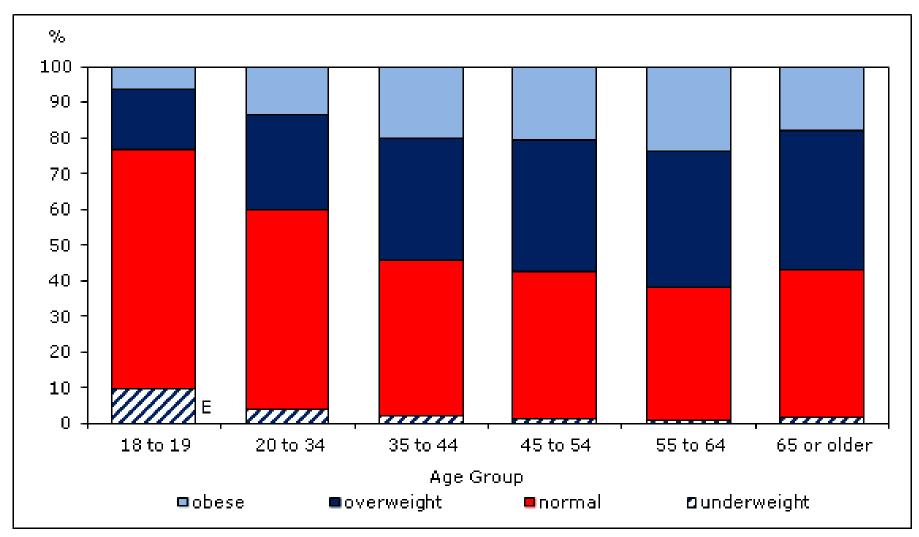


Ageing population



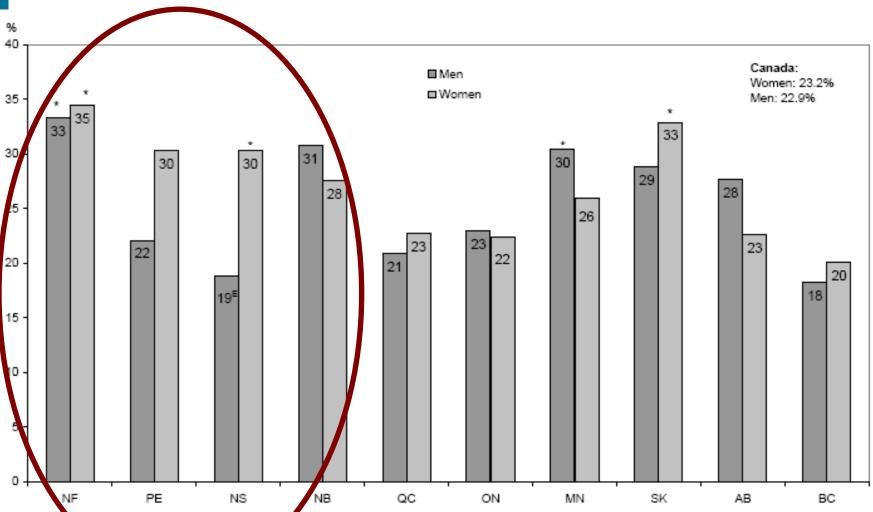


Obesity in Canada





Obesity in Canada



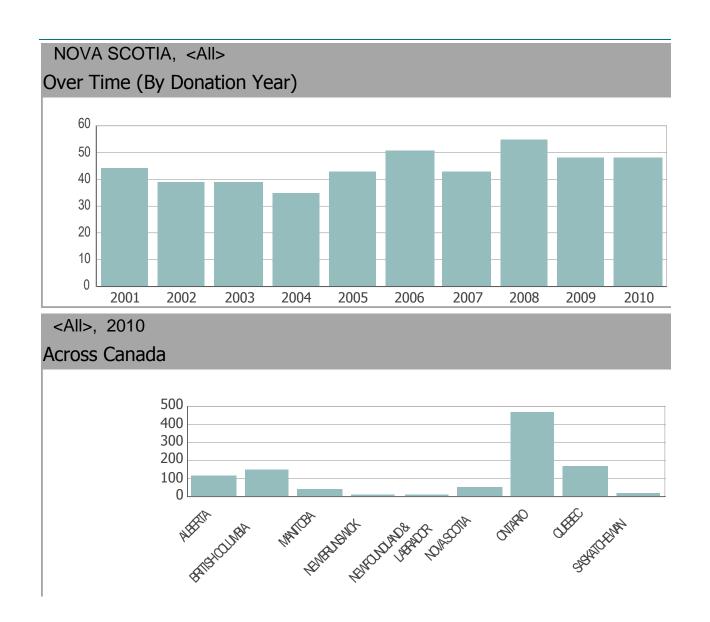
Data source: 2004 Canadian Community Health Servey: Nutrition

E Coefficient of a viation 16.6% to 33.3% (Exerpret with caution)

^{*} Significantly different from estimate for Canada (p < 0.05)



Nova Scotia donors





Organs transplanted per donor

Table 3 Mean Number of Organs Transplanted per Deceased Donor by Region and Age Group, Canada, 1999 to 2008

		1999	2000	2001	2002	2003	2004	2005	2006	2007	2008
West	0-54	3.9	3.8	4.1	4.1	4.0	4.4	4.5	4.6	4.3	4.1
	55+	2.8	2.5	3.1	3.1	3.3	2.9	3.8	2.9	3.8	3.1
Ontario	0-54	3.6	3.7	3.7	4.0	4.0	4.0	3.9	4.0	4.0	3.8
	55+	2.6	2.4	2.9	2.9	2.7	2.7	3.1	2.7	3.1	2.9
Quebec	0-54	3.8	3.7	3.6	3.8	4.0	3.6	3.8	4.1	3.8	3.9
	55+	2.4	2.5	2.3	2.9	2.3	2.6	2.4	2.8	2.7	2.7
Atlantic	0-54	4.3	3.4	4.0	3.8	3.9	3.7	4.4	4.2	4.0	4.7
	55+	2.3	3.0	3.0	2.6	3.4	2.8	2.6	2.7	3.1	3.2

Source

Canadian Organ Replacement Registry, 2009, Canadian Institute for Health Information.



How can we improve?

Support donation initiatives!

 Develop and optimize practices in donation and transplantation

Encourage collaboration with stakeholders

